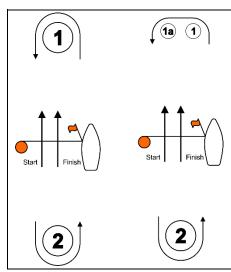
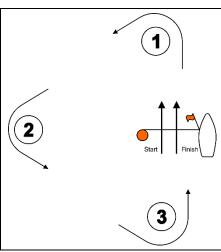
ADDENDUM A - COURSE DIAGRAMS

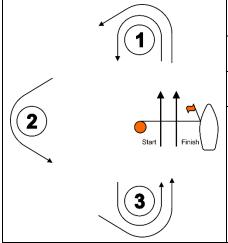


Course W	Course W – Windward/Leeward, Windward Finish	
Signal	Mark Rounding Order	
W	Start – 1* – 2 – Finish	
W2	Start – 1* – 2 – 1* – 2 – Finish	
W3	Start – 1* – 2 – 1* – 2 – 1* – 2 Finish	

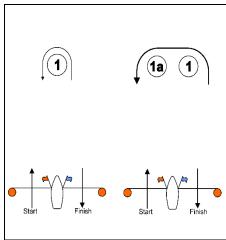
 \ast - if an offset mark (1a) is present, sailors will leave the offset mark to port after rounding the windward mark (1)



Course T -	Course T – Triangle, Windward Finish	
Signal	Mark Rounding Order	
Т	Start – 1 – 2 – 3 – Finish	
T2	Start - 1 - 2 - 3 - 1 - 2 - 3 - Finish	
Т3	Start – 1 – 2 – 3 – 1 – 2 – 3 – 1 – 2 – 3 – Finish	



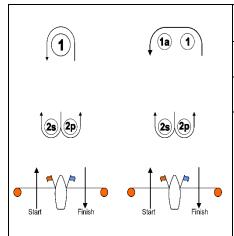
Course O (Olympic) – Triangle, Windward/Leeward, Windward Finish	
Signal	Mark Rounding Order
О	Start - 1 - 2 - 3 - 1 - 3 - Finish



Course L (Leeward Finish) – Windward, Leeward Fir	nish
------------	----------------	---------------------------	------

Signal	Mark Rounding Order
L	Start – 1* –Finish

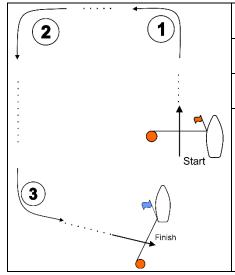
* - if an offset mark (1a) is present, sailors will leave the offset mark to port after rounding the windward mark (1)



Course L2 (Leeward Gate/Finish) – Windward, Leeward Gate – Windward - Finish

Signal	Mark Rounding Order
L2	Start - 1* - 2s/2p - 1 - Finish

* - if an offset mark (1a) is present, sailors will leave the offset mark to port after rounding the windward mark (1)



Course B - Box, Reach Finish

Signal	Mark Rounding Order
В	Start - 1 - 2 - 3 - Finish